T4.230 Specifications



Power at crankshaft	169.1 kW [230 hp]
Displacement	2.982 l [182 in ³]
Configuration	4 cylinders in line
Operation type	4 stroke Diesel
Bore & Stroke	96 x 103 mm [3.78 x 4.06 in]
Compression ratio	15:1
Rated speed	3600 rpm
Idling speed	700 rpm
Peak torque	582.5 Nm
Peak torque speed	2000 rpm
Dry weight	
with TTM50A	393 kg [866 lbs]

Engine base	Toyota
Fuel system	Direct injection High pressure Common Rail Electronically controlled
Air intake	Turbocharged with intercooler
Cooling	Closed cooling with heat exchanger
Max mounting angle	7° Front up 7° Front down
Alternator	12 Volt 100 Amp
Rating	M6
Emission compliance	IMO Annex VI compliant RCD 2013/53/EU EPA marine Tier 3 BSO 2



169.1 kW [230 hp] at 3600 rpm

TECHNICAL DESCRIPTION

Engine block

4 cylinders in line

4 valves per cylinder

Dual overhead camshafts (DOHC)

Watercooled exhaust manifold

Internal balancers

Fuel system

Common Rail fuel injection system

Fuel filter with hand primer

Integrated fuel cooler

Lubrication system

Replaceable full-flow oil filter

Oil dipstick

Transmission oil cooler

Cooling system

Closed cooling with heat exchanger

Gear driven self-priming raw water pump

Coolant circulating pump

Water cooled exhaust elbow

Electrical system & Instrumentation

12V 100A alternator

12V Electrical system

Complete instrumentation including key

switch and alarms

Extension cable harness with plug-in

connection

Air intake

Dry turbocharger

Intercooler

Other features

Flexible engine mounting

Optional equipment & accessories

Complete marine propulsion systems

Marine transmission adaptation kits

Throttle and shift controls

Additional instrumentation, Flying bridge

extension harness

Water boiler systems

Complete fuel systems

Complete exhaust systems

Trolling valve

RATING

Up to 500 annual operating hours

Load factor up to 35%

Full power for no more than 30 minutes out of each 8 hours of operation. The remaining operation time must be at or

below cruising speed

TRANSMISSIONS

Shaft line

TTM50A

ZF45A

ZF63A

Stern Drive Bravo X One

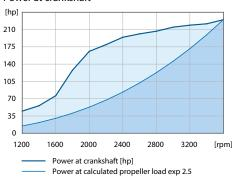
Bravo X Three

Bravo X Two

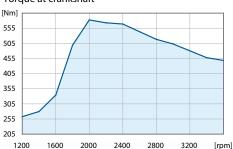
Contact your local dealer for more details and availability for transmission model and type.

PERFORMANCE CURVES

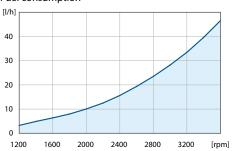
Power at crankshaft



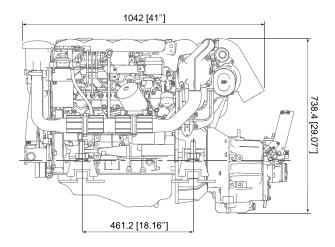
Torque at crankshaft

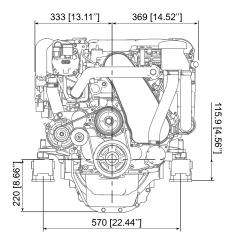


Fuel consumption



DIMENSIONS WITH TTM50A





Nanni Industries S.A.S. France

11, Avenue Mariotte - Zone Industrielle 33260 La Teste - France Tel: +33 (0)5 56 22 30 60

Fax: +33 (0)5 56 22 30 79

Via Degli Olmetti, 5/B 00060 Formello (RM) - Italia Tel: +39 06 30 88 42 51/52/53 Fax: +39 06 30 88 42 54